




RIO 210 Expansion Module



Why customers select the RIO 210

- Provides flexibility to integrate differing applications into a standard package
- Connects to DCU via a simple two wire twisted pair
- Can be placed close to sensor package to reduce wiring complexity and runs
- Provides connectivity to lower cost sensor package
- No on site configuring required
- Compatible with all Marine Pro DCU's

At a glance

- 6 channels for configurable switch inputs
- 8 channels for configurable Thermistor inputs
- 8 channels for configurable
 0-5V inputs
- 2 channels for configurable K Type thermocouple inputs
- 2 configurable 24v DC outputs
- 2 configurable relay outputs [NO/NC]
- 2 wire RIOLink databus to DCU simplifies wiring



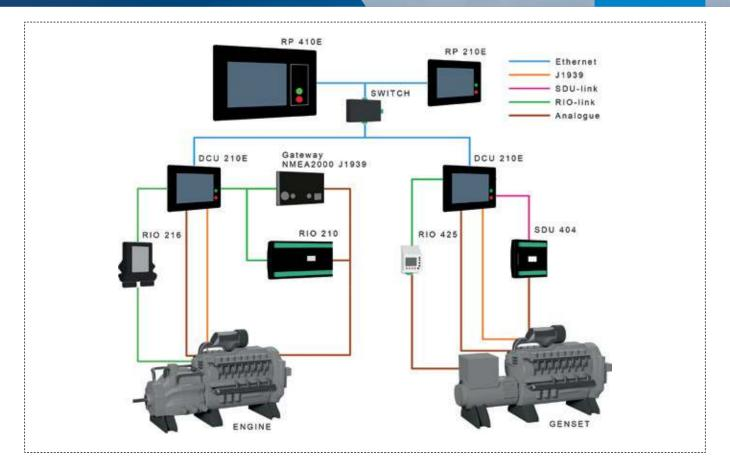


1006475

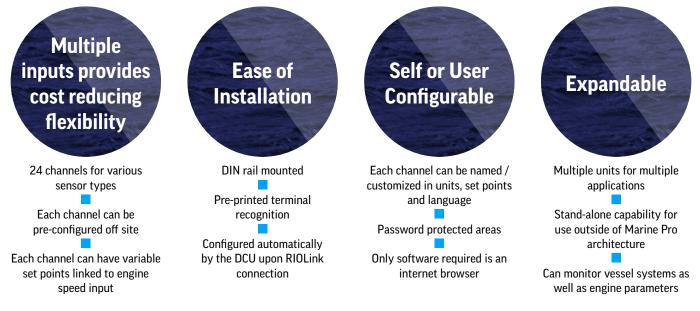
1006477

1006476

1006462



Features and Benefits



Ordering Info

DCU 208E

RP 210E

RIO 210

ITEM DCU 210E

Auto-Maskin AS Hvamsvingen 22 NO-2013 SKJETTEN

Norway Phone: (+47) 64 84 52 00 Fax: (+47) 64 84 52 12 E-mail: office@auto-maskin.com Web: www.auto-maskin.com

Monitoring Your Investment